

DATE:

CHECKED:

## HBP-0550-4 BLOWER PURGE DESICCANT AIR DRYER GENERAL ARRANGEMENT

SHEET: 1 OF 2

DRAWING NO. AT20-552

REV.

TOLERANCES UNLESS OTHERWISE SPECIFIED:

FRACTIONS =± 1/4 "

ANGLES =  $\pm$  3° INCHES =  $\pm$  1/2 "

REV. ECO.

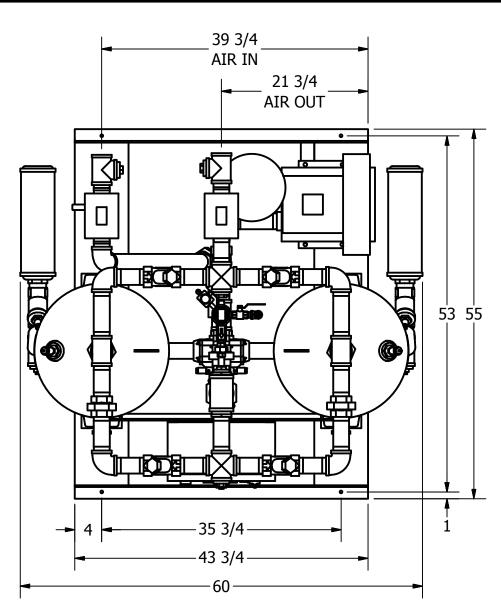
C

1190

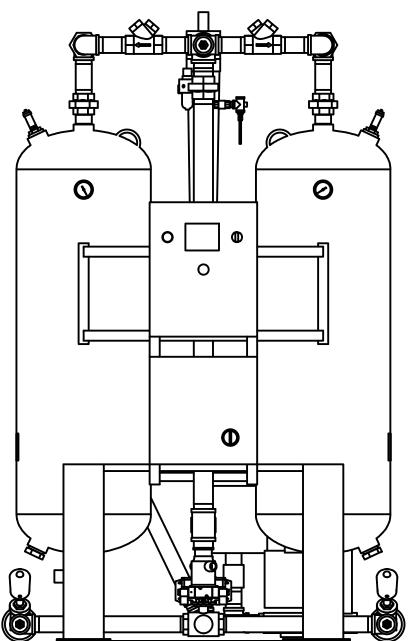
FINISH = 250

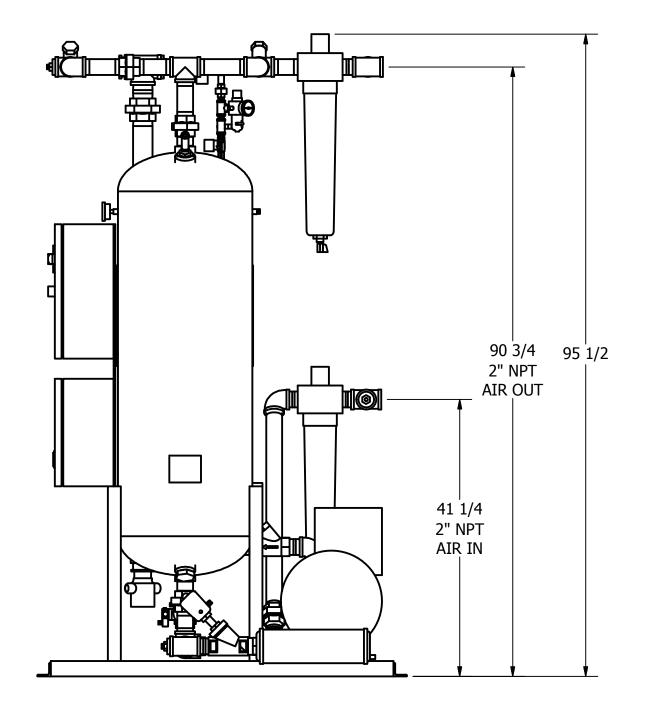
THE SPECIFICATIONS AND DRAWINGS DISCLOSED HEREIN ARE THE SOLE PROPERTY OF ALTEC AIR, AND SHALL NOT BE COPIED OR USED AS THE BASIS FOR SALE OR MANUFACTURE WITHOUT EXPRESS WRITTEN PERMISSION.

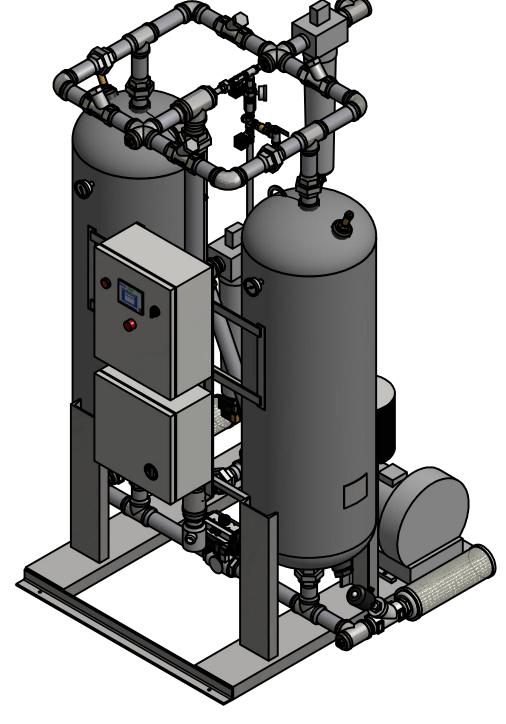
REVISION LOG		
DESCRIPTION	DATE	APPROVED
PRODUCTION UPDATES	10/18/2021	WS



SCALE: N/A







PRELIMINARY



DATE:

CHECKED:

## HBP-0550-4 BLOWER PURGE DESICCANT AIR DRYER **GENERAL ARRANGEMENT**

AT20-552

DRAWING NO.

SCALE: N/A

SHEET: 2 OF 2

**TOLERANCES UNLESS** OTHERWISE SPECIFIED:

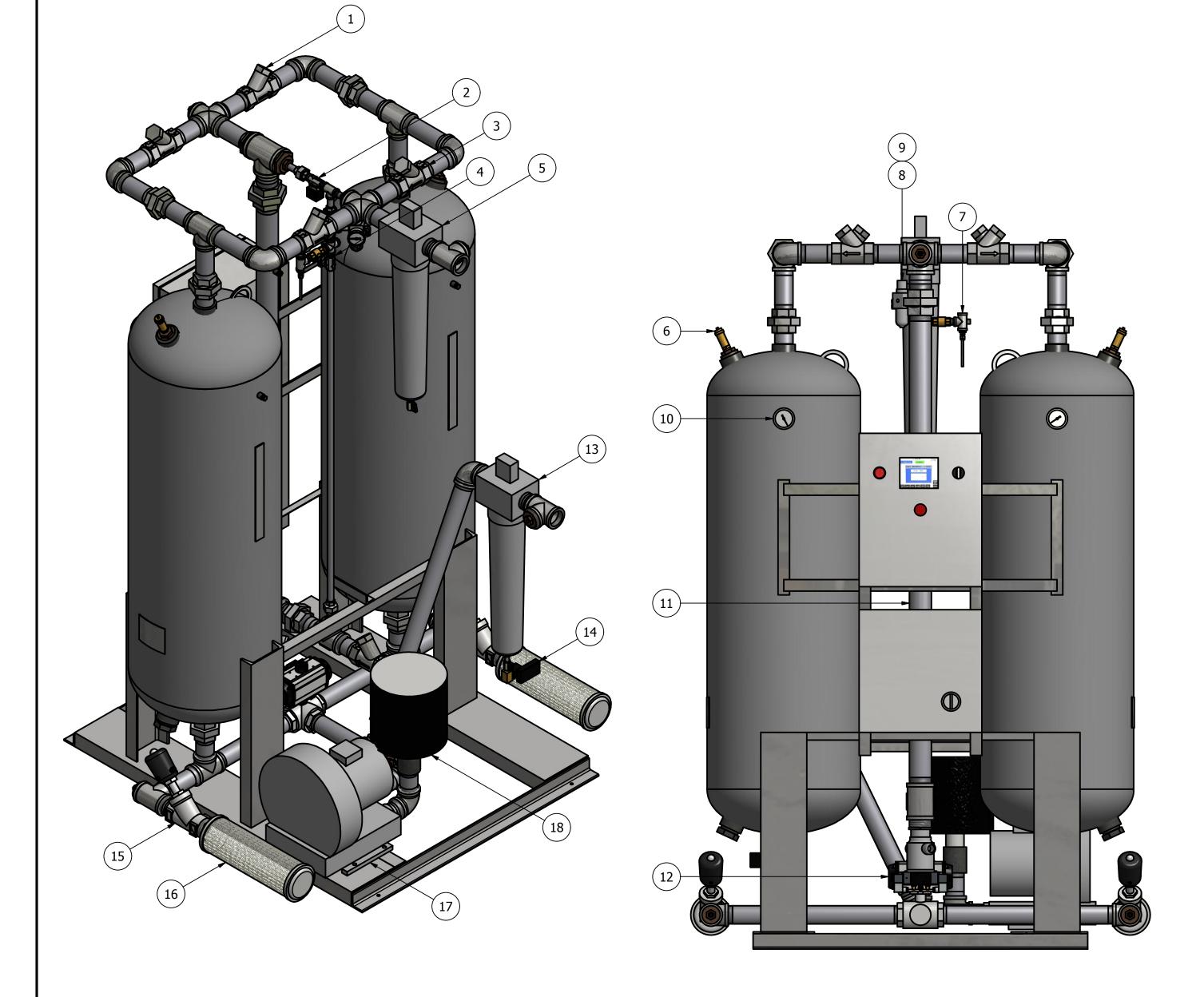
FRACTIONS =± 1/4 " ANGLES = $\pm$  3°

> INCHES = $\pm$  1/2 " FINISH = 250

THE SPECIFICATIONS AND DRAWINGS DISCLOSED HEREIN ARE THE SOLE PROPERTY OF ALTEC AIR, AND SHALL NOT BE COPIED OR USED AS THE BASIS FOR SALE OR MANUFACTURE WITHOUT EXPRESS WRITTEN PERMISSION.

		REVISION LOG		
EV.	ECO.	DESCRIPTION	DATE	APPROVED
С	1190	PRODUCTION UPDATES	10/18/2021	WS

PARTS LIST				
ITEM	QTY	DESCRIPTION		
1	2	CHECK VALVE, PURGE		
2	1	SOLENOID, REPRESS		
3	2	CHECK VALVE, OUTLET		
4	1	SOLENOID, 2%		
5	1	PARTICULATE AFTER-FILTER		
6	2	RELIEF VALVE, TANK		
7	1	DEW POINT MONITOR (OPTIONAL)		
8	1	PRESSURE REGULATOR, CONTROL		
9	1	PRESSURE GAUGE, CONTROL		
10	2	PRESSURE GAUGE, TANK		
11	1	12 KW HEATER		
12	1	3 WAY BALL VALVE, INLET		
13	1	COALESCER PRE-FILTER		
14	1	TIMED DRAIN		
15	2	ANGLE BODY VALVE, EXHAUST		
16	2	MUFFLER, EXHAUST		
17	1	3 HP BLOWER		
18	1	FILTER, BLOWER		
19	820 LBS	DESICCANT		



## **PRELIMINARY**